

HIGH-PERFORMANCE

BAR LIGHT

LL-490-II

Direct, universal illumination of most surfaces. Allows the use of Dark and Bright Field light sources depending on the distance and angle towards the scanned object.

HOMOGENOUS LIGHT FIELD

UNIVERSAL MOUNTING

ROUGH, METAL HOUSING



LIGHT OPERATING MODES

PERMANENT ILLUMINATION MODE

The light is designed for both the permanent and light-triggering mode. For permanent illumination bring the voltage of 10-24 V to the pin number 4 (black wire). The light is ON during the time when the 24 V EN signal is activated. Use a PCL, camera or another binary signal source. For the light intensity control, please see the text bellow.

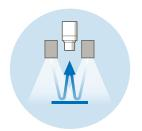
LIGHT TRIGGERING MODE

Light triggering mode saves energy and extends the lifetime of the light. Trigger operation mode is recommended when a parallel operation of 2 or more lights might affect the quality of the acquired image. To start using a triggering mode, bring the pin number 4 (black wire) to a 10-24 V signal. The light is ON when a voltage of 24 V is present at pin number 4 then. Use a PCL, camera, or another binary signal source for triggering. For the light intensity control, please see the text bellow.

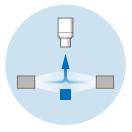
LIGHT SOURCE INTENSITY REGULATION

The light intensity might be regulated by an analogue voltage, PWM signal or an external controller. In case of using an analogue signal, the light intensity might be regulated in a linear way at a pin number 4 by the voltage span of 2.7 -10 V. Bringing a voltage of 10-24 V to the pin number 4, the light works at its maximum intensity. The maximum PWM frequency is $\leq 40 \text{ kHz}$.

WAYS OF USE



















ORDERING CODE

example of the ordering code



CONFIGURATION

Model	Wavelength [nm]	Active Area [mm]	LED Beam Angle [°]	Туре	
LL-490W	245	White	80	II	
LL-490IR	245	940 850	90	II	
LL-490R	245	623	80	II	
LL-490G	245	528	80	II	
LL-490B	245	470	80	II	
LL-490UV	245	405 395 385 365	120	II	

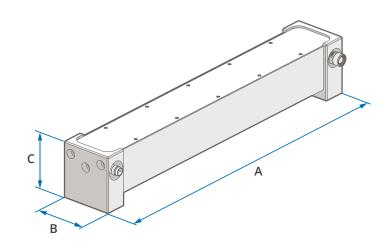
ELECTRIC PARAMETERS



DIMENSIONS & WEIGHT







TECHNICAL DATA

CONNECTOR M8-3PIN ASSIGNMENT

light connector front view





ENABLE

permanent lighting or trigger signal (10-24 V)

light intensity regulation: Analogue signal 2.7-10 V or PWM ≤ 40 kHz

ACCESSORIES

Angular Cable M8-3PIN (5 m)

✓ Diffusion glass of 67-68% transparency

OPTIONAL ACCESSORIES

+ Straight Cable M8-3PIN **(5 m)** + Diffusion glass of **36-38% transparency** + Light Polarization

+ Controller Smart Light CT-SL4D + Controller CM-01

+ IP Category IP60









COMPANY OFFICE

Smart View s.r.o. Nivy 313 Česká republika

+420 602 457 497

OUR SALES PARTNERS SLOVAKIA

MTS, spol. s r.o. Krivá 53 027 55 Krivá